

# KPS2204 KPS1000



### 6 Port Managed Din-Rail Serial Device Server

- 2 10/100Base-TX RJ45 ports and 4 RS232/422/485 serial ports
- Supports Reset button
- Serial ports have 15KV ESD protection circuit
- Supports secondary development on Linux system
- Interfaces and power cable offer surge protection
- EMC performance reaches industrial level 4
- IP40 protection class



## >> Overview

KPS2204 is a programmable serial server developed for the network applications of serial devices. KPS2204 combines Ethernet and serial data communication, and offers protocol transition between Ethernet and serial protocol. KPS2204 is specially designed for harsh and dangerous industrial environments. It has solid and closed enclosure, fanless design with single rib heat dissipation surface, EMC protection properties for power supply over current or over voltage, EMC protection properties for RJ45 and RS232/422/485 data ports. Dual power inputs also ensure the reliability of device.

KPS2204 supports 2 10/100Base-TX RJ45 ports and 4 DB9 serial ports which can be RS232, RS422 or RS485. It is a managed device which supports TELNET, WEB and SNMP based management software. The serial device server inside the KPS2204 is based on ARM embedded platform.

KPS1000 is the embedded board of serial device server which is the part of KPS2204. This embedded serial device server card can be installed in other devices enriching the serial server functionalities.

## >>> Features & Benefits

- Transmission Protocol: supports TCP and UDP protocols
- Network Management and Monitoring: supports Telnet, WEB management methods, SNMPv1/v2, DHCP
- Network Security: supports SSH, SSL
- Device Management: supports FTP/TFTP upgrade

### >>> Technical Specifications

#### Standard

IEEE 802.3i, IEEE 802.3u, IEEE802.3x

#### Protocol

TCP, UDP; FTP, TFTP; Telnet, HTTP, SNMPv1/v2, DHCP; SSL, SSH; ARP, TCP/IP, ICMP

#### Interface

Fast Ethernet RJ45 Ports: 2 10/100Base-TX RJ45 ports Serial Ports: 4 RS232/RS422/RS485 ports with DB9 connector Bit error rate of data transmission: 0 Electrical characteristic: compliant with 3-wire RS232, 4-wire RS422 and 2-wire RS485 standards Data bits: 5, 6, 7, 8 (Default: 8) Stop bits: 1, 1.5, 2 (Default: 8) Stop bits: 1, 1.5, 2 (Default: 1) Parity bit: None, Even, Odd, Space, Mark (Default: None) Flow control: XON/XOFF (Default: XOFF) Baud rate: 50bps-1000Kbps (Default: 9600)

#### LED

LEDs on Front Panel: Running LED: Run Power LED: PWR1, PWR2 Interface LED: Link, ACT, copper ports; T1-T4, R1-R4 serial ports

#### **Reset Button**

Reboot and load default configuration



#### Transmission Distance

Serial Cable: RS232: 15m; RS422/485: 1200m Twisted Pair: 100m (Standard CAT5, CAT5e network cable)

#### **Power Requirements**

Power Input: KPS2204: 24DC (18-36VDC), 48DC (36-72VDC) KPS1000: 3.3DC (3.15-3.45VDC) Power Terminal: 5-pin 5.08mm-spacing plug-in terminal block Power Consumption: 3W

Overload Protection: Support Reverse Connection Protection: Support Redundancy Protection: Support

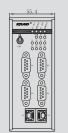
#### **Physical Characteristics**


Housing: Aluminum, fanless Protection Class: IP40 Dimensions (W×H×D): 55.4×139×119.5 mm (2.18×5.47×4.70 in.) Weight: KPS2204: 0.5kg (1.102 pound) KPS1000: 0.05kg (0.11 pound) Mounting: DIN-Rail or Panel mounting

#### **Environmental Limits**

Operating Temperature: -40 to 85°C (-40 to 185°F) Storage Temperature: -40 to 85°C (-40 to 185°F) Ambient Relative Humidity: 5 to 95% (non-condensing)

### Mechanical Drawing

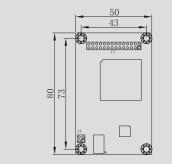




KPS2204

Din Rail Installation

ര



KPS1000

#### MTBF

333,755 hrs

#### Warranty

5 years

#### Approvals

CE, FCC

#### Industrial Standard

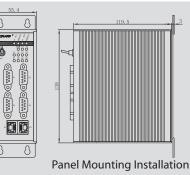
EMI: FCC CFR47 Part 15, EN55022/CISPR22, Class A

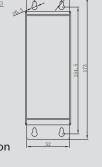
#### EMS:

IEC61000-4-2 (ESD): ±8kV (contact), ±15kV (air) IEC61000-4-3 (RS): 10V/m (80MHz-2GHz) IEC61000-4-4 (EFT): Power Port: ±4kV; Data Port: ±2kV IEC61000-4-5 (Surge): Power Port: ±2kV/DM, ±4kV/CM; Data Port: ±2kV IEC61000-4-6 (CS): 3V (10kHz-150kHz); 10V (150kHz-80MHz) IEC61000-4-16 (Common mode conduction): 30V (cont.), 300V (1s)

Machinery: IEC60068-2-6 (Vibration) IEC60068-2-27 (Shock) IEC60068-2-32 (Free Fall)

Industry: IEC61000-6-2 Power: IEC61850-3, IEEE1613 Railway: EN50155, EN50121-4 Traffic Control: NEMA TS-2





### >> Ordering Information

KPS2204-2T-4D-232/422/485-24DC = 2 10/100Base-TX RJ45 ports, 4 RS232/433/485 serial ports, 18-36VDC power supply

KPS2204-2T-4D-232/422/485-48DC = 2 10/100Base-TX RJ45 ports, 4 RS232/433/485 serial ports, 36-72VDC power supply

KPS1000-EM-C-1T-4D-232/485-3.3DC = Embedded serial device server, 1 10/100Base-TX RJ45 ports, 4 RS232/485 serial ports, 3.15-3.45VDC power supply, PCB coating